TAMPA, FL 33606 Condos - Townhomes



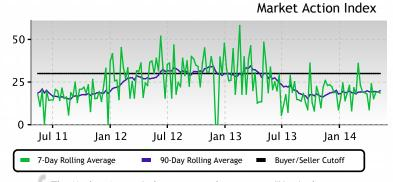
This Week

The median list price in TAMPA, FL 33606 this week is \$319,900.

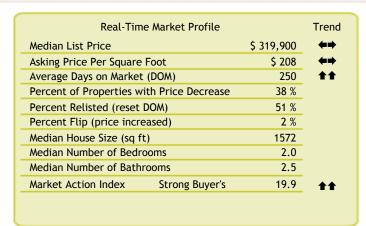
The Market Action Index has been trending down lately, while inventory and days-on-market are climbing. The trends imply a weakening market.

Supply and Demand

• Home sales have been exceeding new inventory for several weeks. Since this is a Buyer's market prices are not yet moving higher as excess inventory is consumed. However, as the supply and demand trends continue, the market moves into the Seller's zone, and we are likely to see upward pressure on pricing.



The Market Action Index answers the question "How's the Market?" by measuring the current rate of sale versus the amount of the inventory. Index above 30 implies Seller's Market conditions. Below 30, conditions favor the buyer.



↑ Slight upward trend

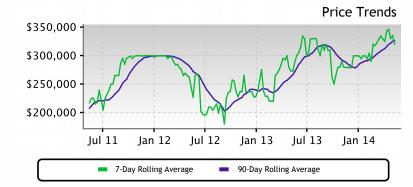
↑ Strong upward trend ↓↓ Strong downward trend

♣ Slight downward trend

Price

♠ No change

 In the last few weeks we've seen prices in this zip code bouncing around this plateau. Look for a persistent down-shift in the Market Action Index before we see prices deviate from these levels.



Quartiles

	Quartile	Characteristics per Qi le Median Price Square Feet Beds Baths Age Inventory New Absorbe									Investigate the market in quartiles - where each quartile is 25% of homes ordered by price.
	Top/First	\$ 499,990	2155	3.0	2.5	8	11	0	0	239	Most expensive 25% of properties
-	per/Second	\$ 359,950	1696	2.0	2.5	8	12	0	1	239	Upper-middle 25% of properties
	ower/Third	\$ 298,750	1448	2.0	2.5	17	12	0	0	257	Lower-middle 25% of properties
Bot	tom/Fourth	\$ 154,450	852	2.0	1.0	71	12	1	1	262	Least expensive 25% of properties